

MOBILUS – THE MOBILE SLEWING JIB CRANE

Always in the right place



MOBILE. SMOOTH-RUNNING. MODULAR.

VETTER



VETTER-MOBILUS Mobile column-mounted slewing jib crane

Mobilus by VETTER is a mobile slewing jib crane featuring an outreach of up to 6 m and a capacity range of 125 – 1000 kg.

The Mobilus has been designed for flexible use as crane assisting in the feeding of machines, for temporary maintenance and repair or as flexible means at assembly and picking places - wherever you need it.

Thanks to the counter weight integrated in the crane base, Mobilus is completely independent. Neither any fastening to the foundation nor any doweling of the crane on the concrete floor is required. The Mobilus can thereby be used, where floor is not suitable for doweling.

Find the video here:



Scan code to learn more!





THE MOBILUS COUNTER WEIGHT BASE Transport options

Mobilus counter weight provides different transport options and easy installation.



TRANSPORT

For easy displacing, MOBILUS is provided with different options.



Forklift pockets

Galvanized forklift pockets allow lifting and displacing by means of a forklift truck.

03

Lifting lugs Using the lifting lugs an overhead crane can move Mobilus safely to its new place of use.

COMMISSIONING

At its destination, Mobilus can be commissioned **quickly** and **easily**: First, the crane is aligned horizontally using the integrated adjusting screws. Afterwards, it must be connected to the power supply with the plug connection and your Mobilus is ready for use.



Alignment Level the Mobilus with four adjusting screws.





02

Crane trolley with drawbar

The crane trolley with drawbar enables manual traversing.



04

Coupling for towing transport

By retrofitting the coupling, Mobilus can be pulled by a forklift truck.



06

Power supply Easy and quick power supply with plug connection.

TYPES



A slewing jib crane with a ball bearing jib arm and a slewing range of 360°

MOB-PR

о КG	Capacity	125 - 1.000 kg
\leftrightarrow	Outreach	2.000 - 6.000 mm
Q	Slewing range	360° ∞



A slewing jib crane with underbraced jib arm and a slewing range of 270°

MOB-AS

KG	Capacity	125 - 500 kg
\leftrightarrow	Outreach	2.000 - 6.000 mm
Q	Slewing range	270°



Mobile slewing jib crane with light-weight aluminium jib arm in overbraced design

MOB-US

e KG	Capacity	80 - 500 kg
\leftrightarrow	Outreach	1.900 - 5.900 mm
Q	Slewing range	270°



Mobile handling crane with articulated jib arm

MOB-BS


O KG	Capacity	63 - 250 kg
\leftrightarrow	Outreach	2.000 - 4.000 mm
Q	Slewing range	250° (300°/300°)

SLEWING LIMITATION

Thanks to the optional slewing limit stop, the Mobilus work space can be adjusted effortlessly.

LOCKING DEVICE


In addition to the standard jib locking device for one position, which serves also as transport safety, a locking device for several positions is available, too.




Flexible counter weight A higher capacity or outreach is required in the future? No problem, the counter weight integrated in the Mobilus base

Thanks to the modular design further concrete rings can be added within the maximum parameters and a new bigger crane can be fastened by screws.







grows with your requirements.



www.vettercranes.com



ADMINISTRATION

VETTER Krantechnik GmbH Kalteiche-Ring 22 35708 Haiger Germany

T: +49 2773 91601-0 F: +49 2773 91601-860 E: info@vettercranes.com PRODUCTION

VETTER Krantechnik GmbH Kalteiche-Ring 13–15 35708 Haiger Germany

